


MEDIA CONVERTER FOR USE IN A VACUUM ENVIRONMENT

PDS - 515







DESCRIPTION

This media converter provides the perfect solution for the use inside of a vacuum environment. Featuring four channels of copper transmit and receive along with four channels of duplex fiber with low outgassing requirements and vacuum tested parts.

FEATURES

- Vacuum baked parts at 257° F (125° C) and 10⁻⁶ torr for 48 hours minimum.
- Low outgassed FiberQuad contacts, not exceeding 1% TML and 0.1% CVCM4X
- Split pair Quadrax contacts for up to 6 Gbps per pair
- 8X FiberQuad active contacts for 4X channels of 10GBASE -SR operation -40° F (-40° C) to 185° F (85° C) operating temperatures
- Master Clear Pin External Reset functionality
- ICD2 debugger pins for PIC interfacing

COPPER INTERFACE

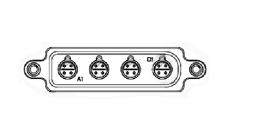
• D38999 style connectors with various keying and rotations available.

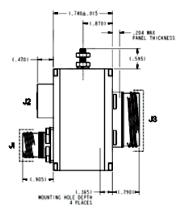


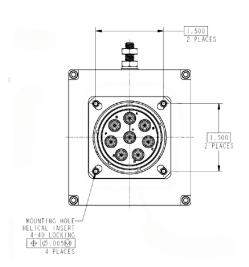



MECHANICAL SPECIFICATIONS


CF-020400-42X
















OPOELECTRIC SPECIFICATIONS

ABSOLUTE MAXIMUM SPECIFICATIONS

PARAMETER	SYMBOL	MINIMUM	TYPICAL	MAXIMUM	UNIT
Data Rate	BR	-	-	10.3125	Gbps
Supply Voltage	Vcc	-	28	-	V
Operating Temperature	Тор	-40	-	85	° C
Storage Temperature	Tsto	-40	-	85	° C

ELECTRICAL SPECIFICATIONS

PARAMETER	SYMBOL	MINIMUM	TYPICAL	MAXIMUM	UNIT
Power Dissipation	Pdiss	-	-	1	W
Supply Current	lcc	-	-	100	mA
Input Differential Impedance	Zin	90	100	110	Ω
Differential Input Voltage Swing	Vin. diff	200	-	1600	mV

TRANSMITTER SPECIFICATIONS

PARAMETER	SYMBOL	MINIMUM	TYPICAL	MAXIMUM	UNIT
Center Wavelength	λ	830	-	870	nm
Average Launch Power	TXPavg	-1.5	-	-9.0	dBm
Optical Extinction Ratio	ER	3	4.5	12	dB

RECEIVER SPECIFICATIONS

PARAMETER	SYMBOL	MINIMUM	TYPICAL	MAXIMUM	UNIT
Center Wavelength	λ	830	-	870	nm
Receiver Power	RXPavg	-	-	-9.0	dBm
Optical Return Loss	ORL	-	20	12	dB



ORDERING INFORMATION

PART NUMBER	DESCRIPTION
CF-020400-42X*	Copper to fiber media converter for use in a vacuum environment

^{*}To complete part number, X is key rotation (N, A, B, C, D, E)

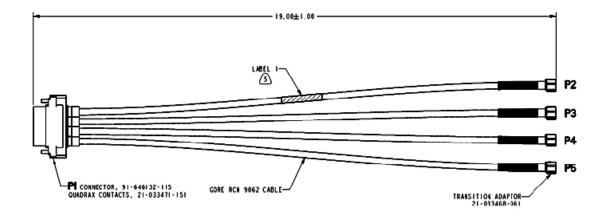
ACCESSORIES

TEST CABLES

PART NUMBER	DESCRIPTION
CA-628485-G56	Rectangular Quadrax mate to flying leads
CA-628485-G77	Rectangular Quadrax mate to transition adaptors
CA-628485-H4X*	Rectangular Quadrax mate to QSFP
CA-628485-H5X*	Rectangular Quadrax mate to SMA Plug

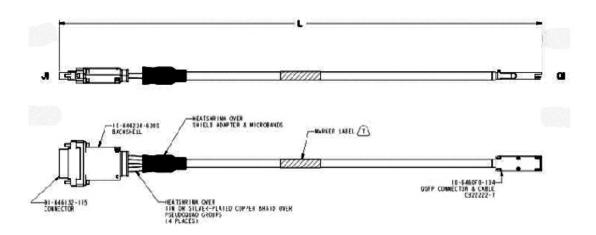
^{*}To complete part number, X is code for length. Contact Amphenol for drawing showing length options or any configurations not listed

CA-628485-G56

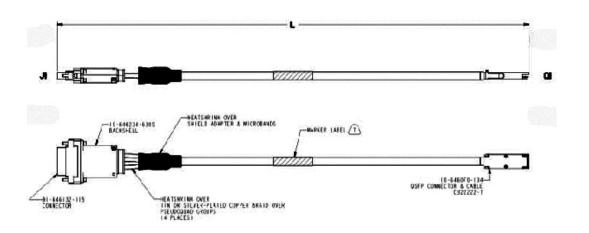




CA-628485-G77

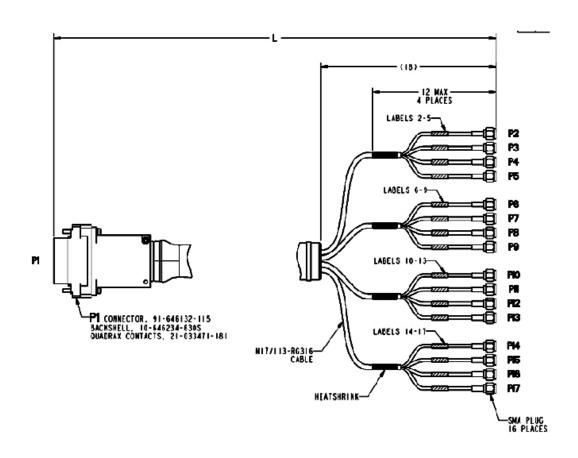


CA-628485-H4X





CA-628485-H5X





Notice: Specifications are subject to change without notice. Contact your nearest Amphenol Corporation Sales Office for the latest specifications. All statements, information and data given herein are believed to be accurate and reliable but are presented without guarantee, warranty, or responsibility of any kind, expressed or implied. Statements or suggestions concerning possible use of our products are made without representation or warranty that any such use is free of patent infringement and are not recommendations to infringe any patent. The user should assume that all safety measures are indicated or that other measures may not be required. Specifications are typical and may not apply to all connectors.

AMPHENOL is a registered trademark of Amphenol Corporation.

©2023 Amphenol Corporation REV: 1/1/2023



40-60 Delaware Avenue Sidney, NY 13838 amphenol-aerospace.com | amphenolmao.com